AGENDA ITEM 14

EXECUTIVE OFFICER'S REPORT.

The following are attached for review:

- Operational Report
- Budget Information
- BrEZe Update
- Bagley-Keene Meetings Act Update
- Strategic Planning Update
- Other informational items:
 - Performance Measures

Date: February 27, 2015

To:

CBOT Members

From:

Heather Martin, Executive Officer

Subject: Executive Officer Report – Board Meeting November 10, 2014

Items covered:

- a) Operational Report
- b) Budget Update
- c) BreEZe Update
- d) Other Informational Items

Operational Report

The Board currently has two vacancies; one from an internal promotion and a recent retirement. We're recruiting for one position and will extend an offer once we get the clearance from Human Resources and will soon begin the recruitment process for the other position.

Given the fact that three staff are intermittently dedicated to BrEZe, there are other BrEZerelated assignments on-going, and with the two current vacancies, there are slight backlogs in the areas of advanced practice approvals and enforcement. With the filling of the vacancies in March and April-May, and a slight lull in the BrEZe activities in late March through mid-April, we anticipate 'catching' up in these areas during the April-May time period.

Please note: During the period 12/1/2014 - 2/26/2015, 272 applications for OT and OTA limited permits and initial licenses have been received. During the same time period, 204 approval letters were sent and 157 deficiency letters; there are only 45 applications received since February 10^{th} , which still need deficiency or approval letters.

Budget Update

Attached is a Fiscal Month (FM) 6, (which includes the period of 10/1 - 12/31) budget report showing year to date expenditures are in alignment with budget. Budget: \$1.3m and year to date expenditures \$634k (approximately 51% of the budget remains). Annual revenue was estimated at \$1.2m; we're earned \$726k year to date.

Given the anticipated increased costs due to BreEZe, there is a fund analysis showing actual BreEZe costs through Fiscal Year (FY) 2013-14 and anticipated costs in FYs 2014-15 through 2016-17. With the repayment of the General Fund Ioan, the Board can comfortably afford future increased BreEZe costs, ending FY 2016-17 with 22 months in reserve. The next page show BreEZe costs project-wide; our Board-specific anticipated increase costs are shown at the bottom.

BreEZe Project:

You may recall that the new BrEZe system will provide on-line functionality (such as applying for a license or renewing a license) and back office functionality (such as processing applications, auditing PDU compliance, and tracking complaints and investigations).

Due to anticipated increased project costs, DCA has requested (through the Department of Finance) additional funding to support the project. The Joint Legislative Budget Committee denied the funding request and want several hearings that are scheduled in March to be held first so that the Legislature has the opportunity to fully evaluate the options available moving forward. (The Legislature has estimated costs of the project delay; while DCA anticipates there will be significant cost impacts, the exact amounts are unknown at this time. DCA is working closely with the Governor's Office on this matter.)

Despite the funding issue(s), DCA has asked that we continue to support the project and meet our contractual deliverables, which means we continue to dedicate resources and 'continue business as usual' so as not to further adversely impact the project schedule.

Bagley-Keene Meetings Act Update

Attached is the updated 2015 Bagley-Keene Meetings Act. The biggest impact will be the required roll-call vote after each

Strategic Plan Update

Following is a calendar of tasks associated with the strategic planning process when facilitated by DCA's SOLID unit. SOLID staff will begin Board member interviews in April.

Other Informational Items

Performance Measures

Included in the meeting materials are the performance measures for the period July 1 – September 30, 2014 and October 1 – December 31, 2014.

DEPARTMENT OF CONSUMER AFFAIRS

CA BD OF OCCUPATIONAL THERAPY

BUDGE REPORT AS OF 12/31/2014

RUN DA1 = 1/13/2015

PAGE 1

FM 06

CA BD OF OCCUPATIONAL THERAPY

	DESCRIPTION	BUDGET	CURR. MONTH	YR-TO-DATE	ENCUMBRANCE	YTD + ENCUMBRANCE	BALANCE	PCNT REMAI
ERSONAL SERV	/ICES							
SALARIES AND	WAGES							
003 00	CIVIL SERVICE-PERM	337,130	24,217	161,256	0	161,256	175,874	
033 01	EXPERT EXAMINER (9	20,000	0	0	0	0	20,000	
033 04	TEMP HELP (907)	4,000	746	4,755	0	4,755	(755)	
063 00	STATUTORY-EXEMPT	81,732	7,155	42,930	0	42,930	38,802	
083 00	OVERTIME	0	97	1,060	0	1,060	(1,060)	
TOTAL SALAF	RIES AND WAGES	442,862	32,215	210,001	0	210,001	232,861	52.58
STAFF BENEFI	TS							
103 00	OASDI	31,377	1,878	12,072	0	12,072	19,305	
104 00	DENTAL INSURANCE	1,822	226	1,534	0	1,534	288	
105 00	HEALTH/WELFARE INS	85,267	5,179	33,023	0	33,023	52,244	
106 01	RETIREMENT	83,684	7,617	49,576	0	49,576	34,108	
125 00	WORKERS' COMPENSAT	10,225	0	0	0	0	10,225	
125 15	SCIF ALLOCATION CO	0	470	1,963	0	1,963	(1,963)	
132 00	NONINDUST DISABLTY	2,000	0	0	0	0	2,000	
133 00	UNEMPLOYMENT INSUR	3,000	0	0	0	0	3,000	
134 00	OTHER-STAFF BENEFI	100	1,825	10,732	0	10,732	(10,632)	
134 01	TRANSIT DISCOUNT	0	0	38	0	38	(38)	
135 00	LIFE INSURANCE	200	7	41	0	41	159	
136 00	VISION CARE	744	60	380	0	380	364	
137 00	MEDICARE TAXATION	5,368	450	2,892	0	2,892	2,476	
TOTAL STAFF	BENEFITS	223,787	17,712	112,252	0	112,252	111,535	49.84
OTAL PERSON	AL SERVICES	666,649	49,927	322,252	0	322,252	344,397	51.66
PERATING EXP	ENSES & EQUIPMENT							
FINGERPRINTS	S							
213 04	FINGERPRINT REPORT	22,000	1,421	7,880	0	7,880	14,120	
TOTAL FINGE	RPRINTS	22,000	1,421	7,880	0	7,880	14,120	64.18
GENERAL EXP	PENSE							
201 00	GENERAL EXPENSE	21,092	0	0	0	0	21,092	
206 00	MISC OFFICE SUPPLI	0	1,010	2,725	0	2,725	(2,725)	
213 02	ADMIN OVERHEAD-OTH	0	15	1,648	0	1,648	(1,648)	
217 00	MTG/CONF/EXHIBIT/S	0	261	261	0	261	(261)	
223 00	LIBRARY PURCH/SUBS	0	0	268	0	268	(268)	

DEPARTMENT OF CONSUMER AFFAIRS

CA BD OF OCCUPATIONAL THERAPY

BUDGE REPORT AS OF 12/31/2014

RUN DATE 1/13/2015

PAGE 2

FM 06

CA BD OF OCCUPATIONAL THERAP	CA	BD O	F OCCUP	PATIONAL	THERAPY
------------------------------	----	------	---------	----------	---------

	DESCRIPTION	BUDGET	CURR. MONTH	YR-TO-DATE	ENCUMBRANCE	YTD + ENCUMBRANCE	BALANCE	PCNT REMAIN
<u>TOTAL</u> GE	NERAL EXPENSE	21,092	1,286	4,902	0	4,902	16,190	76.76%
PRINTING								
241 00	PRINTING	6,245	0	0	0	0	6,245	
242 00	PAMPHLT/LEAFLT/BRO	0	0	109	0	109	(109)	
242 03	COPY COSTS ALLO	0	0	150	0	150	(150)	
244 00	OFFICE COPIER EXP	0	0	293	1,087	1,380	(1,380)	
TOTAL PR	INTING	6,245	0	553	1,087	1,639	4,606	73.75%
COMMUNIC	ATIONS							
251 00	COMMUNICATIONS	5,449	0	0	0	0	5,449	
252 00	CELL PHONES, PDA, PA	0	20	103	0	103	(103)	
253 00	CENT COMM (CALNET,	0	0	223	0	223	(223)	
257 01	TELEPHONE EXCHANGE	0	227	690	0	690	(690)	
TOTAL CO	MMUNICATIONS	5,449	247	1,016	0	1,016	4,433	81.35%
POSTAGE								
261 00	POSTAGE	11,655	0	0	0	0	11,655	
262 00	STAMPS, STAMP ENVE	0	323	420	0	420	(420)	
263 05	DCA POSTAGE ALLO	0	938	4,706	0	4,706	(4,706)	
263 06	EDD POSTAGE ALLO	0	1,048	3,956	0	3,956	(3,956)	
TOTAL PO	STAGE	11,655	2,309	9,083	0	9,083	2,572	22.07%
TRAVEL: IN	STATE							
291 00	TRAVEL: IN-STATE	16,146	0	0	0	0	16,146	
292 00	PER DIEM-I/S	0	1,278	1,278	0	1,278	(1,278)	
294 00	COMMERCIAL AIR-I/S	0	2,312	2,312	0	2,312	(2,312)	
296 00	PRIVATE CAR-I/S	0	636	655	0	655	(655)	
297 00	RENTAL CAR-I/S	0	102	791	0	791	(791)	
301 00	TAXI & SHUTTLE SER	0	62	62	0	62	(62)	
305 01	CALATERS SERVICE F	0	16	16	0	16	(16)	
TOTAL TR	AVEL: IN-STATE	16,146	4,407	5,114	0	5,114	11,032	68.32%
TRAVEL: O	UT-OF-STATE							
314 00	COMMERCIAL AIR-O/S	0	0	340	0	340	(340)	
TOTAL TR	AVEL: OUT-OF-STATE	0	0	340	0	340	(340)	0.00%
TRAINING								
331 00	TRAINING	1,499	0	0	0	0	1,499	
TOTAL TR	AINING	1,499	0	0	0	0	1,499	100.00%

DEPARTMENT OF SUMER AFFAIRS

CA BD OF UCCUPATIONAL THERAPY

BUDGE REPORT AS OF 12/31/2014

RUN DATE 1/13/2015

PAGE 3

FM 06

CA BD OF OCCUPATIONAL THERAP	CA	BD	OF	OCCUPATIONAL	THERAPY
------------------------------	----	----	----	--------------	---------

		DESCRIPTION	BUDGET	CURR. MONTH	YR-TO-DATE	ENCUMBRANCE	YTD + ENCUMBRANCE	BALANCE	PCNT REMAIN
	FACILITIES OPI	ERATIONS							
	341 00	FACILITIES OPERATI	44,894	0	0	0	0	44,894	
	343 00	RENT-BLDG/GRND(NON	0	6,605	39,465	15,297	54,762	(54,762)	
	347 00	FACILITY PLNG-DGS	0	137	680	0	680	(680)	
	TOTAL FACILI	TIES OPERATIONS	44,894	6,742	40,145	15,297	55,442	(10,548)	-23.49%
	C/P SVS - EXT	ERNAL							
	402 00	CONSULT/PROF SERV-	10,000	0	0	0	0	10,000	
	404 05	C&P EXT ADMIN CR C	0	0	0	10,000	10,000	(10,000)	
	409 00	INFO TECHNOLOGY-EX	0	73	73	0	73	(73)	
	TOTAL C/P SV	S - EXTERNAL	10,000	73	73	10,000	10,073	(73)	-0.73%
	DEPARTMENTA	AL SERVICES							
and all	424 03	OIS PRO RATA	130,646	0	65,324	0	65,324	65,322	
Breeze	427 00	INDIRECT DISTRB CO	84,682	0	42,342	0	42,342	42,340	
431	427 01	INTERAGENCY SERVS	105	0	0	0	0	105	
and the second	427 30	DOI - ISU PRO RATA	2,651	0	1,326	0	1,326	1,325	
	427 34	PUBLIC AFFAIRS PRO	2,587	0	1,294	0	1,294	1,293	
	427 35	PCSD PRO RATA	3,680	0	1,840	0	1,840	1,840	
	TOTAL DEPAR	RTMENTAL SERVICES	224,351	0	112,126	0	112,126	112,225	50.02%
	CONSOLIDATE	D DATA CENTERS							
	428 00	CONSOLIDATED DATA	0	10	66	0	66	(66)	
	TOTAL CONSC	DLIDATED DATA CENTERS	0	10	66	0	66	(66)	0.00%
	DATA PROCES	SING							
	431 00	INFORMATION TECHNO	3,817	0	0	0	0	3,817	
	445 00	SOFTWARE-IT PURCH,	0	0	0	2,717	2,717	(2,717)	
	TOTAL DATA F	PROCESSING	3,817	0	0	2,717	2,717	1,100	28.81%
	CENTRAL ADM	INISTRATIVE SERVICES							
	438 00	PRO RATA	62,261	0	31,131	0 -	31,131	31,131	
	TOTAL CENTR	RAL ADMINISTRATIVE SERVICES	62,261	0	31,131	0	31,131	31,131	50.00%
	EXAMINATIONS	6							
	404 03	C/P SVS - EXT SUB	0	19	356	7,142	7,499	(7,499)	
	TOTAL EXAMI	NATIONS	0	19	356	7,142	7,499	(7,499)	0.00%
	ENFORCEMEN	т							
	396 00	ATTORNEY GENL-INTE	133,243	655	13,103	0	13,103	120,141	
	397 00	OFC ADMIN HEARNG-I	1,000	0	7,401	0	7,401	(6,401)	

DEPARTMENT OF SUMER AFFAIRS

CA BD OF UCCUPATIONAL THERAPY

BUDGE I REPORT AS OF 12/31/2014

RUN DATE 1/13/2015

PAGE 4

FM 06

CA BD OF OCCUPATIONAL THERAPY

	DESCRIPTION	BUDGET	CURR. MONTH	YR-TO-DATE	ENCUMBRANCE	YTD + ENCUMBRANCE	BALANCE	PCNT REMAIN
414 31	EVIDENCE/WITNESS F	0	874	2,169	0	2,169	(2,169)	
418 97	COURT REPORTER SER	0	0	309	0	309	(309)	
427 31	DOI - INVESTIGATIO	80,416	0	40,208	0	40,208	40,208	
TOTAL ENFOR	CEMENT	214,659	1,529	63,189	0	63,189	151,470	70.56%
MINOR EQUIPM	IENT							
226 00	MINOR EQUIPMENT	5,283	0	0	0	0	5,283	
TOTAL MINOR	EQUIPMENT	5,283	0	0	0	0	5,283	100.00%
TOTAL OPERATI	NG EXPENSES & EQUIPMEN	649,351	18,043	275,974	36,243	312,217	337,134	51.92%
CA BD O	F OCCUPATIONAL THERAPY	1,316,000	67,969	598,227	36,243	634,469	681,531	51.79%
		1,316,000	67,969	598,227	36,243	634,469	681,531	51.79%

RECEIPTS F	ZSRC) 0(NOFUND) 3 ER AFFAIRS - REG BY ORGANIZATION 2 AS OF 12/31/14	ULATORY BOARDS AND SOURCE	***** RUN:01	
<pre>************************************</pre>	*****			
REF SOURCE ASRC DESCRIPTION			YEAR-TO-DATE	BALANCE
67 00 000 000 73017 REIMB - CA BD OF OCCUPATIONAL THERAPY 001 991937 01 FINGERPRINT REPORTS 001 991937 02 EXTERNAL/PRIVATE/GRANT			8,281.00 1,410.00	13,719.00 1,410.00-
*TOTAL SOURCE 991937	22,000.00	1,558.00	9,691.00	12,309.00
*TOTAL PROG 67	22,000.00	1,558.00	9,691.00	12,309.00
*TOTAL REFERENCE 001	22,000.00	1,558.00	9,691.00	12,309.00
67 00 000 000 83017 REVENUE CA BD OF OCCUPATIONAL THERAPY 980 125600 CU OTA DUP LIC FEE-\$15.00 980 125600 CV OTA DUP CERT FEES-\$15.00 980 125600 00 OTHER REGULATORY FEES 980 125600 18 CITATION & FINE FEE COLLECTED-VAR *TOTAL SOURCE 125600	0.00 0.00 31,000.00 0.00	225.00 15.00 0.00 775.00 1,015.00	1,080.00 255.00 0.00 17,648.00 18,983.00	31,000.00 17,648.00-
* 101AL SOURCE 125800	51,000.00	1,013.00	10,903.00	12,017.00
980 125700 OC OT INITIAL LIC FEE-\$VAR 980 125700 OD OTA INITIAL CERT FEE-\$VAR 980 125700 OE OT LIMITED PERMIT-\$75.00 980 125700 OJ OTA LIMITED PERMIT \$75.00 980 125700 UE OT RETIRED STATUS FEE-\$25 980 125700 UM OT APPLICATION FEE-\$50 980 125700 UN OTA APPLICATION FEE-\$50 980 125700 00 OTHER REGULATORY LICENSES AND PER 980 125700 90 OVER/SHORT FEES 980 125700 92 PRIOR YEAR REVENUE ADJUSTMENT	0.00 0.00 0.00 0.00 0.00 0.00 157,000.00 0.00 0.00	$\begin{array}{c} 7,432.00\\ 1,552.00\\ 150.00\\ 0.00\\ 50.00\\ 3,250.00\\ 650.00\\ 0.00\\ 87.00\\ 0.00\end{array}$	200.00 21,400.00 5,700.00 0.00 331.00	200.00 - 21,400.00 - 5,700.00 - 157.000.00
*TOTAL SOURCE 125700	157,000.00	13,171.00	104,872.00	52,128.00
980 125800 BP OT INACTIVE RENEWAL LIC FEE-\$25.0 980 125800 BQ OTA INACTIVE RENEWAL CERT FEE-\$25 980 125800 C1 AUTOMATED REVENUE REFUND CLAIM	0.00 0.00 0.00	775.00 75.00 325.00		4,900.00- 800.00- 1,450.00-

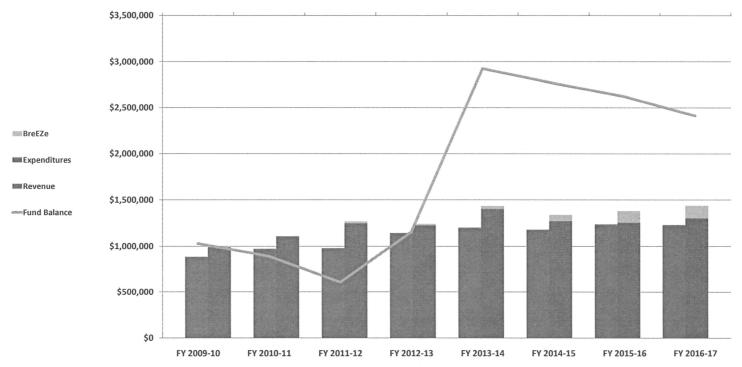
		AGYSRC) 0(NOFUND) JMER AFFAIRS - REG 5 BY ORGANIZATION AS OF 12/31/14	ULATORY BOARDS	********* RUN:01	/13/15 TIME:18.22
ENY: SECTION: SUB-SECTION: UNIT: SUB-UNIT: SUB-SUB-UNIT: INDEX:	14 FFY: 14 11 CA BD OF OCCUPATIONAL THERAPY 00 00 00 00 1475 CA BD OF OCCUPATIONAL THERAPY			******	
	ASRC DESCRIPTION	PLANNED RECEIPTS	A C T U A L R CURRENT MONTH	YEAR-TO-DATE	BALANCE
980 125800 980 125800 980 125800 980 125800	00 RENEWAL FEES 2W BIENNIAL RENEWAL-OT \$150	950,000.00 0.00 0.00	0.00 58,025.00 9,900.00	0.00 475,600.50 85,875.00	950,000.00 475,600.50- 85,875.00-
*TOTAL SOURCE	125800	950,000.00	69,100.00	568,625.50	381,374.50
980 125900 980 125900 980 125900		0.00 0.00 15,000.00	825.00 0.00 0.00	5,475.00 750.00 0.00	5,475.00- 750.00- 15,000.00
*TOTAL SOURCE	125900	15,000.00	825.00	6,225.00	8,775.00
980 142500 980 142500		8,000.00 0.00	0.00 1,500.00	0.00 5,830.00	8,000.00 5,830.00-
*TOTAL SOURCE	142500	8,000.00	1,500.00	5,830.00	2,170.00
980 150300	00 INCOME FROM SURPLUS MONEY INVESTM	10,000.00	0.00	1,811.74	8,188.26
*TOTAL SOURCE	150300	10,000.00	0.00	1,811.74	8,188.26
980 161000 980 161000		1,000.00 0.00	0.00 0.00	0.00 375.00	1,000.00 375.00-
*TOTAL SOURCE	161000	1,000.00	0.00	375.00	625.00
980 161400	91 DISHONORED CHECK FEE-VAR	0.00	75.00	225.00	225.00-
*TOTAL SOURCE	161400	0.00	75.00	225.00	225.00-
980 164300	00 PENALTY ASSESSMENTS	8,000.00	0.00	0.00	8,000.00

		AGYSRC) 0(NOFUND) 1 MER AFFAIRS - REGU 5 BY ORGANIZATION 2 AS OF 12/31/14	JLATORY BOARDS	********* RUN:01,	/13/15 TIME:18.22
*****	*****		* * * * * * * * * * * * * * * * * * * *	*****	***** PAGE 15
ENY: 14 SECTION: 11 SUB-SECTION: 00 UNIT: 00 SUB-UNIT: 00 SUB-SUB-UNIT: 00 INDEX: 1475	FFY: 14 CA BD OF OCCUPATIONAL THERAPY CA BD OF OCCUPATIONAL THERAPY				
PROGRAM	***************************************	******	* * * * * * * * * * * * * * * * * * * *	*****	* * * * * * * * * * * * * * * * * *
	DESCRIPTION				
REF SOURCE ASRC DE	SCRIPTION	PLANNED RECEIPTS	ACTUAL RE CURRENT MONTH	C E I P T S YEAR-TO-DATE	BALANCE
980 164300 99 PE	NALTY ASSESSMENTS	0.00	475.00	9,576.00	9,576.00-
*TOTAL SOURCE 164300		8,000.00	475.00	9,576.00	1,576.00-
*TOTAL PROG 67		1,180,000.00	86,161.00	716,523.24	463,476.76
*TOTAL REFERENCE 980		1,180,000.00	86,161.00	716,523.24	463,476.76
*TOTAL INDEX 1475		1,202,000.00	87,719.00	726,214.24	475,785.76
*TOTAL SEC 11		1,202,000.00	87,719.00	726,214.24	475,785.76

de l'anne

Board of Occupational Therapy Fund Analysis: Governor's Budget w/BreEZe SPR 3.1 Release 2

	FY 2009-10 FY 2010-11			FY 2011-12		FY 2012-13		FY 2013-14		FY 2014-15		FY 2015-16		FY 2016-17	
	Actual									Projected*					
Beginning Fund Balance (Incl. Prior Year Adj.)	\$ 3,135,000	\$	1,028,000	\$	896,000	\$	611,000	\$	1,157,000	\$	2,924,000	\$	2,765,000	\$	2,620,000
Total Revenue	\$ 884,000	\$	973,000	\$	979,000	\$	1,144,000	\$	1,202,000	\$	1,180,000	\$	1,237,000	\$	1,230,000
Transfers/General Fund Loans	\$ (2,000,000)	\$	-	\$	-	\$	640,000	\$	2,000,000	\$	-	\$	-	\$	-
Total Expenditures	\$ 990,000	\$	1,110,000	\$	1,267,000	\$	1,240,000	\$	1,435,000	\$	1,339,000	\$	1,382,000	\$	1,438,000
BreEZe Cost	\$ 1,506	\$	4,511	\$	18,473	\$	15,266	\$	33,382	\$	66,532	\$	125,839	\$	133,583
Expenditures (less BreEZe)	\$ 988,494	\$	1,105,489	\$	1,248,527	\$	1,224,734	\$	1,401,618	\$	1,272,468	\$	1,256,161	\$	1,304,417
Ending Fund Balance	\$ 1,029,000	\$	891,000	\$	608,000	\$	1,155,000	\$	2,924,000	\$	2,765,000	\$	2,620,000	\$	2,412,000
Months in Reserve	11.1		8.4		5.9		9.7		26.2		24.0		21.9		22.5



* Projected years assume full budget appropriation is expended

Department of Consumer Affairs BreEZe Costs and Funding FY 2009-10 through FY 2016-17 (amounts in whole \$s)

	FY 2009-10 F		FY 20	010-11	FY 20	11-12	FY 20	12-13	FY 20	13-14	FY 2014-15	FY 2015-16	FY 2016-17
	Budget	Actual	Budget	Actual	Budget	Actual	Budget	Actual	Budget	Actual	Proposed*	Proposed*	Proposed*
BreEZe Costs													
Solution Vendor - Accenture LLP		-		-	1,200,000	869,926	4,081,649	387,607	5,029,513	4,478,770	5,375,928	9,732,344	11,750,441
DCA Staff and OE&E	2,080,000	372,732	2,080,000	1,096,247	3,280,829	3,199,363	3,636,888	4,655,450	6,742,294	7,979,320	8,026,062	13,111,845	7,046,014
Data Center Services		-		-	1,101,843	147,645	1,667,899	138,410	136,072	137,472	155,376	156,096	156,096
Other Contracts		44,151		53,169	860,120	645,011	899,600	1,178,588	2,357,360	1,751,269	2,814,819	4,428,850	4,543,800
Oversight		10,168		345,993	537,276	488,034	537,276	393,232	559,920	478,328	563,234	643,512	
Total Costs	2,080,000	427,051	2,080,000	1,495,409	6,980,068	5,349,979	10,823,312	6,753,287	14,825,159	14,825,159	16,935,419	28,072,647	23,496,351
BreEZe Funding Needs										-			
Total Costs	2,080,000	427,051	2,080,000	1,495,409	6,980,068	5,349,979	10,823,312	6,753,287	14,825,159	14,825,159	16,935,419	28,072,647	23,496,351
Redirected Resources	2,080,000	427,051	2,080,000	1,495,409	4,169,882	3,198,486	4,448,886	4,818,002	5,806,881	5,806,881	7,405,427	7,426,449	2,080,000
Total BreEZe BCP	-	-		-	2,810,186	2,151,493	6,374,426	1,935,285	9,018,278	9,018,278	9,529,992	20,646,198	21,416,351

	FY 200)9-10	FY 20	10-11	FY 20	11-12	FY 201	12-13	FY 20	13-14	FY 2014-15	FY 2015-16	FY 2016-17
Board / Bureau Name	Budget	Actual	Budget	Actuals	Budget	Actuals	Budget	Actuals	Budget	Actuals	Proposed	Proposed	Proposed
Board of Occupational Therapy	8,382	1,506	8,382	4,511	21,218	18,473	33,382	15,268	33,382	33,382	66,532	125,839	133,583

* Figures identified in FY 2014-15 through FY 2016-17 are still pending approval

February 24, 2015



Room 1145, State Capitol Sacramento, California 95814

Dear Mr. Cohen:

In a letter dated January 27, 2015, you notified the Joint Legislative Budget Committee (JLBC) of a request from the Department of Consumer Affairs (DCA) to enter into a contract amendment for its BreEZe information technology (IT) project that would (1) terminate the contract with the current vendor (Accenture) after Release 2, and (2) increase project costs by \$17.5 million. This request was made pursuant to Control Section 11.00 of the 2014-15 Budget Act.

Do Not Concur At This Time. I have reviewed the Section 11.00 request and do not concur at this time. The Section 11.00 letter reflects a significant change in project cost and scope—with project costs that are roughly three times the original estimate and a project scope that is roughly half of what was originally proposed. Despite the magnitude of these changes, the Administration has failed to provide adequate information necessary to inform the Legislature's review and decision-making. In particular, it is critical for the Legislature to understand:

- **DCA's Long-Term Plan for the Project.** The Legislature needs the department's long-term plan for moving forward with the project, including the anticipated cost and timeline for providing IT solutions for the board and bureaus in Release 3. The DCA has indicated they do not plan to conduct this analysis until sometime after Release 2 is completed in 2016. However, this information is necessary for the Legislature to adequately evaluate whether the proposed course of action is the best available long-term approach.
- Allocation of Project Costs. Information is also needed on how project costs will be allocated across boards and bureaus and how those costs will affect license fees for each entity. The Administration did not initially provide this information when requested by legislative staff. On February 24, 2015—just two days before the end of the JLBC's 30-day review period—the Administration provided some pertinent in-

formation. However, this does not leave the Legislature with adequate time to meaningfully review and analyze this information.

Reassess Request Following Oversight Hearings. By not concurring with the Section 11.00 request at this time, it will provide budget and policy committees with an opportunity to more fully evaluate the options for moving forward with the project. The Legislature has several hearings already scheduled this spring in which committees could consider these issues—March 12 (Senate Budget and Fiscal Review Subcommittee No. 4 on State Administration and General Government), March 23 (Joint Hearing of the Senate Business, Professions, and Economic Development Committee and the Assembly Business and Professions Committee), and April 14 (Assembly Budget Subcommittee No. 4 on State Administration). These hearings will also provide stakeholders and the broader public with an opportunity to inform the decision-making process. The DCA should be prepared to provide these committees with detailed responses to the issues raised above.

The DCA has indicated that there may be some additional project delays and costs to the state associated with not concurring with the Section 11.00 request at this time. Specifically, the department indicates that these costs could be about \$1.7 million per month (\$1.3 million per month for Accenture and roughly \$400,000 per month for other state staff and contractor costs). While I expect the Administration to make every effort to minimize the costs associated with this short delay; on balance, I believe that it is worth the risk of incurring these costs in order to provide a more informed, thorough, and public decision-making process. I believe that such a process may ultimately provide a better outcome that could save the state money in the long run.

Accordingly, I do not concur with the Section 11.00 request at this time. However, I will reconsider the merits of the proposed approach following upcoming legislative oversight hearings.

hZeno

Mark Leno Chair

cc: Members of the Joint Legislative Budget Committee

OT Strategic Plan Schedule



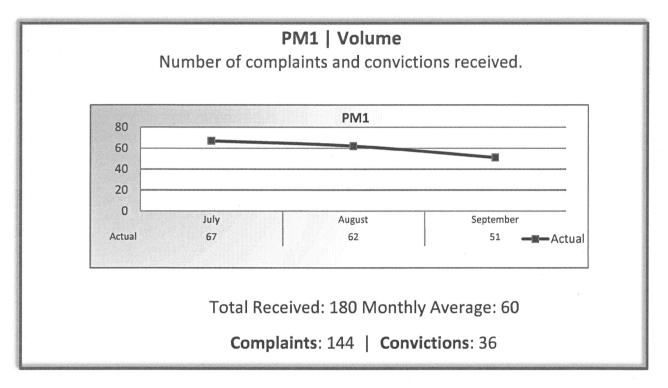
	Task	Due Date
Preliminary Meeting	SOLID works with OT to gather information about the unit and discuss the strategic planning process.	1 hour
Determine stakeholders	OT to determine stakeholders	1 week
Survey Stakeholders	SOLID will use an online survey at <u>surveymonkey.com</u> to obtain input from OT stakeholders. OT to send message (SOLID will provide email text and instructions with a link to this survey) to stakeholders	2 weeks
Board Member Interviews	SOLID will send OT a draft of the email invitation to be sent to Board members in preparation for the individual phone interviews or focus group.	1 week to complete a 1 hour phone interview with each Board member (can be concurrent with stakeholder survey)
Management Team Interviews	SOLID will send OT a draft of the email invitation to be sent to management team in preparation for the individual phone interviews or focus group.	1 week to complete a 1 hour phone interview with each manager (the week after Board Member interviews)
Staff Focus Group	SOLID will facilitate a <u>four hour meeting</u> with your Board staff to discuss internal and external program challenges and opportunities as well as gather their views on the Board's strategic focus for the upcoming plan.	4 hours (the week after management team interviews)
Compile Results for Review	Upon completion of interviews and surveys, SOLID will compile and analyze the data and produce a trends document outlining the Board's strengths, trends, challenges and recommendations to use with our presentation materials. This material will be sent to you for review and approval. The final Environmental Scan will be discussed during the strategic planning session.	2 weeks
Draft environmental scan	SOLID will email you soft copies of our handouts for the planning session or can bring handouts to the meeting.	2 weeks to review
Planning Session	SOLID will facilitate the strategic plan development session with Board members and staff. Through discussion our purpose is to highlight recent accomplishments of the Board, review the trends identified from the surveys, interviews and focus groups, and establish goals and objectives for the new plan.	2 days (January 2015)
Update Strategic Plan	SOLID will use the information gathered at the planning session to update the Board's strategic plan. A comprehensive draft will be sent to you for review by the target due date.	2 weeks
Adopt Strategic Plan	Strategic plan is adopted.	1 day
Action Planning Session	SOLID will facilitate a meeting with Board staff to create an action plan to guide completion of strategic objectives by establishing due dates, identifying major tasks, and assigning responsible parties.	TBD – Action Planning Session is scheduled after Board adopts strategic plan.

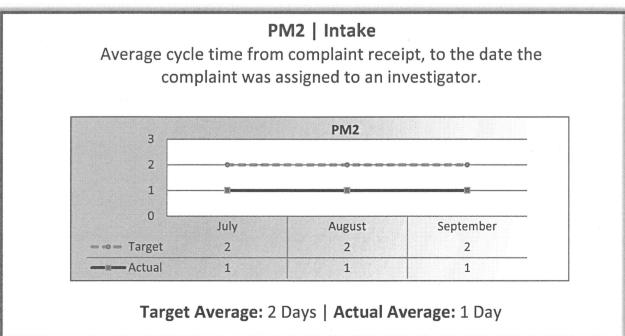
Department of Consumer Affairs Board of Occupational Therapy

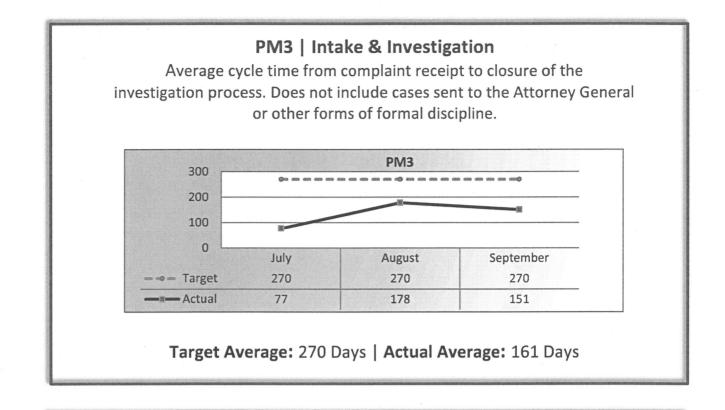
Performance Measures

Q1 Report (July - September 2014)

To ensure stakeholders can review the Board's progress toward meeting its enforcement goals and targets, we have developed a transparent system of performance measurement. These measures will be posted publicly on a quarterly basis.

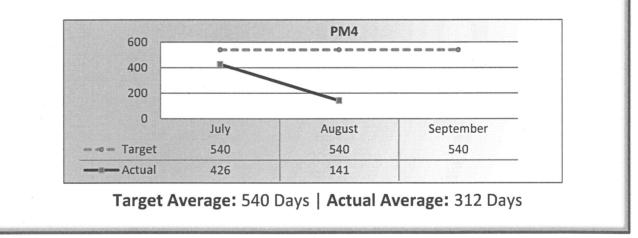






PM4 | Formal Discipline

Average number of days to complete the entire enforcement process for cases resulting in formal discipline. (Includes intake and investigation by the Board and prosecution by the AG).



PM7 | Probation Intake

Average number of days from monitor assignment, to the date the monitor makes first contact with the probationer.

The Board did not contact any new probationers this quarter.

Target Average: 10 Days | Actual Average: N/A

PM8 | Probation Violation Response

Average number of days from the date a violation of probation is reported, to the date the assigned monitor initiates appropriate action.

The Board did not report any probation violations this quarter.

Target Average: 10 Days | Actual Average: N/A

Department of Consumer Affairs Board of Occupational Therapy

Performance Measures

Q2 Report (October - December 2014)

To ensure stakeholders can review the Board's progress toward meeting its enforcement goals and targets, we have developed a transparent system of performance measurement. These measures will be posted publicly on a quarterly basis.

