Date:

March 2, 2011

To:

CBOT Board Members

From:

Heather Martin

Subject:

Monthly Report- March 2011

As a reminder, the Board meeting dates/location for 2011 are as follows:

Date

Location

March 3, 2011 June 16, 2011 2005 Evergreen Street, Sacramento

September 8, 2011

Samuel Merritt, San Francisco Stanbridge College, Irvine

December 1, 2011

TBD, Los Angeles

The upcoming Committee meetings are scheduled as follows:

Disaster Preparedness/Response Committee

This Committee will be meeting for the first time in mid-April and will select its 2011 meeting dates/locations at that time.

Education/Outreach Committee

February 24

Rancho Los Amigos National Rehabilitation Center,

Downey

June 2

Teleconference - multiple sites, TBD

August 31

Teleconference - multiple sites, TBD

November 10

Teleconference - multiple sites, TBD

Enforcement Committee

February 9

Palomar Pomerado Health

Escondido

April (actual date TBD)

Palomar Pomerado Health

Escondido

Enforcement Committee (cont.)

June 1

CSU, Dominguez Hills

Carson and

Scripps Memorial Hospital

Encinitas

Legislative/Regulatory Affairs Committee

This Committee will be meeting for the first time in early April and will select its 2011 meeting dates/locations at that time.

Practice Committee

January 27 Rancho Los Amigos National Rehabilitation Center,

Downey

February 17 Rancho Los Amigos National Rehabilitation Center,

Downey, CA and Kaiser Permanente-French Campus,

San Francisco

April 7th Rancho Los Amigos National Rehabilitation Center,

Downey and Kaiser Permanente-French Campus, San

Francisco and Dominican Hospital, Santa Cruz

The Committee will select its 2011 meeting dates/locations at its April 7th meeting.

BreEZe Project (formerly I-Licensing Project):

This project is for a new system which integrates applicant, licensee, and enforcement information and provides for submission of initial applications and renewal applications online and accepts payment by credit/debit card. We recently approved high-level system requirements and during March subject matter experts (including one of our staff members) will develop high level the reports to put as placeholders in the Request for Proposal for the Breeze Vendor. Once the current reports are defined, the group will then look at any new reports that board would like to be able to generate.

As of now, our portion of the costs for BreEZe as follows:

FY 2011-12: \$5,000

FY 2012-13: \$8,000

FY 2013-14: \$18,000

FY 2014-15 and ongoing: \$15,000

Budget:

Attached is revenue and expenditure information as of Fiscal Month 7 (January 31, 2011) and a fund condition.

We projected revenue at \$881,000 for the fiscal year (FY) year yet have received \$685,640; we will exceed our revenue projection for year as we are already at 78% (rather than 58%) of our projection.

Our budget for the year is \$1,420,500 and we have spent \$615,329; we have nearly 58% of our budget remaining.

The fund condition (FC) shows that we should end the year with 4.9 months of operating expenses in our reserve. However, if we *underspend* our \$1.42 budget (which I believe we will do), the number of months in reserve will increase. The FC also shows the Board 'running out' of money during FY 2012/13 – this simply can't happen. The lack reserves and necessary funds will prompt the repayment of the \$640k loan to the General Fund (GF) in FY 2003/04. (The GF loan <u>must</u> be repaid before the Board runs out of money or before the fees can be raised.)

Outreach and Other Governmental Contacts:

I met with representatives of the office Assembly members Hayashi, Ma, and Smythe regarding legislative proposals. The Senate Business and Professions Committee helped us meet the Legislative Counsel deadline and had all of our legislative proposals put into 'bill' format. These are 'unbacked bills' and I will meet with other legislative staff members seeking an author for these proposals.

I attended the February meeting of the Physical Therapy Board of California (PT Board). I shared the Board-approved telemedicine/tele-rehabilitation legislative proposal with the PT Board in hopes they would approve similar language regarding PTs and both boards together could seek an author.

I shared the Board telemedicine/tele-rehabilitation legislative proposal with the Speech-Language Pathology and Audiology and Hearing Aid Dispensers Board; their Executive Officer is definitely interested and will share the language at their next meeting (April 2011).

I also met with the Director of the Special Education Division, California Department of Education regarding the continuance of OTs and OTAs who are practicing without a license or are practicing with an expired license.

Personnel:

We had an Enforcement analyst leave for the Sacramento Police Department in October and another Enforcement support staff is leaving the Board this month for a permanent position at another licensing board.

We currently have 10 staff; the Board also has 1.5 vacant permanent positions and 3.0 vacant two-year limited positions that we are unable to fill due to the hiring freeze.

Strategic Plan:

The Board's Strategic Plan hasn't been updated since 2007 – this needs to be addressed during 2011. The Board could either try to accomplish this during a regular meeting or add another meeting date to the 2011 schedule.

Training:

By law, all Board members must complete Sexual Harassment Prevention training every two years. If agreeable with everyone, I would like to contract with a provider that offers the two-hour course via webinar, from 830-1030, on set dates: 4/14, 8/16, and 12/13.

Performance Measurements:

The Performance Measurements collected and posted by the Department of Consumer Affairs on its website for the period October 1 – December 31, 2010 are attached.

980 125800 00 RENEWAL FEES

*TOTAL SOURCE 125700

980 125800 BN 980 125800 BP

125800 BQ OTA INACTIVE RENEWAL CERT FEE-\$
125800 C1 AUTOMATED REVENUE REFUND CLAIM

OTA ANNUAL RENEWAL FEE- \$150.00 OT INACTIVE RENEWAL LIC FEE-\$25.0

OTA INACTIVE RENEWAL CERT FEE-\$25

	, 2 (AGYSRC) 0 (NOFUND) ONSUMER AFFAIRS - REG		******* RUN:0	2/10/11 ME:18.40
	ONSUMER AFFAIRS - REG IPTS BY ORGANIZATION AS OF 01/31/11			
**************		*******	*******	***** PAGE 12
ENY: 10 FFY: 10				
SECTION: 11 CA BD OF OCCUPATIONAL THER	APY			
SUB-SECTION: 00				
UNIT: 00		•	•	
SUB-UNIT: 00 SUB-SUB-UNIT: 00				
INDEX: 1475 CA BD OF OCCUPATIONAL THER	APV	•		
*************		******	******	******
PROGRAM				
PG EL CMP TSK PCA DESCRIPTION				
	PLANNED	7 C M II 7 I D		
REF SOURCE ASRC DESCRIPTION	RECEIPTS	ACTUAL R CURRENT MONTH	YEAR-TO-DATE	BALANCE
REF SOURCE ABRC DESCRIPTION	RECEIF 15	CORRENT MONTH	IMAC-TO-DATE	DALIANCE
67 00 000 000 73017 REIMB - CA BD OF OCCUPATIONAL TH	HERAPY			
001 991937 01 FINGERPRINT REPORTS	22,000.00	1,020.00	6,936.00	15,064.00
001 991937 02 EXTERNAL/PRIVATE/GRANT	0.00	1,440.00	6,435.00	6,435.00-
AMOMAT GOTTOGE 001027	22,000.00	2,460.00	13,371.00	8 630 00
*TOTAL SOURCE 991937	22,000.00	2,480.00	13,371.00	8,629.00
*TOTAL PROG 67	22,000.00	2,460.00	13,371.00	8,629.00
*TOTAL REFERENCE 001	22,000.00	2,460.00	13,371.00	8,629.00
"IOIAL REPERENCE OUI	22,000.00	2,400.00	13,371.00	0,029.00
67 00 000 000 83017 REVENUE CA BD OF OCCUPATIONAL TH	IERAPY			
980 125600 CU OTA DUP LIC FEE-\$15.00	0.00	150.00	990.00	990.00-
980 125600 CV OTA DUP CERT FEES-\$15.00	0.00	30.00	285.00	285.00-
980 125600 00 OTHER REGULATORY FEES	17,000.00	0.00	0.00	17,000.00
980 125600 18 CITATION & FINE FEE COLLECTED-VAR	0.00	1,662.50	25,104.50	25,104.50-
*TOTAL SOURCE 125600	17,000.00	1,842.50	26,379.50	9,379.50-
		·		
980 125700 OC OT INITIAL LIC FEE-\$VAR	0.00	3,221.00	41,864.00	41,864.00-
980 125700 OD OTA INITIAL CERT FEE-\$VAR	0.00	318.00	8,460.00	8,460.00-
980 125700 OE OT LIMITED PERMIT-\$75.00	0.00	375.00	2,625.00	2,625.00-
980 125700 OJ OTA LIMITED PERMIT \$75.00	0.00	0.00	375.00	375.00-
980 125700 00 OTHER REGULATORY LICENSES AND PER	86,000.00	0.00	0.00	86,000.00
980 125700 90 OVER/SHORT FEES	0.00	43.00	356.00	356.00-
980 125700 91 SUSPENDED REVENUE	0.00	525.00-	1,050.00	1,050.00-
980 125700 92 PRIOR YEAR REVENUE ADJUSTMENT	0.00	0.00	162.00-	162.00

0.00

0.00

0.00

0.00

86,000.00

722,000.00

0.00

650.00

100.00

263.00

0.00

54,568.00

150.00

825.00

0.00

5,225.00

1,400.00

31,432.00

150.00-

5,225.00-

825.00-

1,400.00-722,000.00

3,432.00

FISCAL MONTH:	DEPT OF CONSU	MER AFFAIRS - REGU BY ORGANIZATION A AS OF 01/31/11	JLATORY BOARDS AND SOURCE	·	tttttt DIGD 12
ENY: SECTION: SUB-SECTION: UNIT: SUB-UNIT: SUB-UNIT: INDEX:	10 FFY: 10 11 CA BD OF OCCUPATIONAL THERAPY 00 00 00 00 00 1475 CA BD OF OCCUPATIONAL THERAPY				****** PAGE 13
**************************************	PCA DESCRIPTION	**********	******	*********	* * * * * * * * * * * * * * * * * * *
	ASRC DESCRIPTION	PLANNED RECEIPTS	A C T U A L CURRENT MONTH	RECEIPTS YEAR-TO-DATE	BALANCE
980 125800 980 125800 980 125800 980 125800	2S OT-1 YEAR RENEWAL FEE(1/2 BIENN R 2U OTA 1YEAR RENEWAL FEE(1/2 BIENN R 2W BIENNIAL RENEWAL-OT \$150 2X BIENNIAL RENEWAL-OTA \$150	0.00 0.00 0.00 0.00	0.00 0.00 62,850.00 9,150.00	300.00 75.00 483,600.00 77,100.00	300.00- 75.00- 483,600.00- 77,100.00-
*TOTAL SOURCE	125800	722,000.00	73,013.00	568,675.00	153,325.00
980 125900 980 125900 980 125900 980 125900	A5 OTA DELINQ RENEWAL FEE-\$75.00 TM DELINQ BIENNIAL-OT \$75 TN DELINQ BIENNIAL-OTA \$75 00 DELINQUENT FEES	0.00 0.00 0.00 12,000.00	0.00 1,500.00 0.00	75.00 7,275.00 1,425.00 0.00	75.00- 7,275.00- 1,425.00- 12,000.00
*TOTAL SOURCE	125900	12,000.00	1,500.00	8,775.00	3,225.00
980 142500 980 142500	00 MISCELLANEOUS SERVICES TO THE PUB 90 MISC. SER TO PUBLIC - GENERAL	7,000.00 0.00	0.00 270.00	0.00 3,630.00	7,000.00 3,630.00-
*TOTAL SOURCE	142500	7,000.00	270.00	3,630.00	3,370.00
980 150300	00 INCOME FROM SURPLUS MONEY INVESTM	4,000.00	1,033.72	2,315.59	1,684.41
*TOTAL SOURCE	150300	4,000.00	1,033.72	2,315.59	1,684.41

0.00

0.00

0.00

0.00

11,000.00

75.00

75.00

0.00

0.00

0.00

453.00

453.00

150.00

150.00

0.00

453.00-

453.00-

150.00-

150.00-

11,000.00

980 161000 02 REVENUE CANCELLED WARRANTS

980 161400 91 DISHONORED CHECK FEE-VAR

980 164300 00 PENALTY ASSESSMENTS

*TOTAL SOURCE 161000

*TOTAL SOURCE 161400

CSTARQ24 1 0 (DEST: A1 CAL2) PM, C, 6, 5, 2, 0, FISCAL MONTH: 07 JANUARY DEPT OF CONSUMER AFFAIRS - REGULATORY BOARDS RECEIPTS BY ORGANIZATION AND SOURCE AS OF 01/31/11 14 10 ENY: CA BD OF OCCUPATIONAL THERAPY SECTION: 11 SUB-SECTION: 0.0 UNIT: 00 SUB-UNIT: 00 00 SUB-SUB-UNIT: 1475 CA BD OF OCCUPATIONAL THERAPY INDEX: ***** PROGRAM PG EL CMP TSK PCA ACTUAL RECEIPTS PLANNED SOURCE ASRC DESCRIPTION RECEIPTS CURRENT MONTH YEAR-TO-DATE BALANCE 980 164300 99 PENALTY ASSESSMENTS 0.00 1,347.84 7,323.15 7,323.15-*TOTAL SOURCE 164300 11,000.00 1,347.84 7,323.15 3,676.85 *TOTAL PROG 67 859,000.00 82,514.06 672,269.24 186,730.76 *TOTAL REFERENCE 980 859,000.00 82,514.06 672,269.24 186,730.76

881,000.00

881,000.00

84,974.06

84,974.06

685,640.24

685,640.24

195,359.76

195,359.76

*TOTAL INDEX 1475

*TOTAL SEC 11

3017 - Board of Occupational Therapy Analysis of Fund Condition

(Dollars in Thousands)

NOTE: \$2,640k General Fund Repayment Outstanding

FINAL 2010-11 GALLEY

FINAL 2010-11 GALLEY PREPARED 3-15-10		CTUAL:		CTUAL 003-04		CTUAL 004-05		CTUAL 2005-06		CTUAL 006-07		CTUAL 007-08		Actual 008-09		dget Act CY :009-10	Е	vernor's ludget 010-11		3Y+1)11-12		BY+2 012-13
BEGINNING BALANCE	\$	369	\$	723	\$	617	\$	1,337	\$	2,183	\$	2,833	\$	3,134	\$	3,150	\$	1,081	\$	596	\$	83
Prior Year Adjustment	_\$_	1_	\$	7_	\$	3	_\$_	(2)	_\$_	29_	_\$_	2	_\$_	1_	_\$		_\$_		_\$_		. \$	
Adjusted Beginning Balance	\$	370	\$	730	\$	620	\$	1,335	\$	2,212	\$	2,835	\$	3,135	\$	3,150	\$	1,081	\$	596	\$	83
REVENUES AND TRANSFERS																						
Revenues:				_	_		_		_		_		_		_		_		_			
125600 Other regulatory fees	\$	1	\$	1	\$	1	\$	1	\$	10	\$	19	\$	18	\$	20	\$	20	\$	20	\$	20
125700 Other regulatory licenses and permits	\$	934	\$	131	\$	106	\$	98	\$	84	\$	88	\$	90	\$	92	\$	95	\$	95	\$	95
125800 Renewal fees	\$	287	\$	1,153	\$	1,227	\$	1,266	\$	1,160	\$	877	\$	741	\$	779	\$	793	\$	793	\$	793
125900 Delinquent fees	\$		\$	10	\$	13	\$	15	\$	16	\$	23	\$	16	\$	2	\$	4	\$	4	\$	4
141200 Sales of documents	Þ	-	ф.	- 1	\$		ф	- ,	\$	- 6	\$		Φ	- 0	φ		\$ \$		\$ \$	- 7	\$ \$	
142500 Miscellaneous services to the public	\$	- 44	Þ		\$. 5	Ф	4	\$	136	\$	6 136	φ Φ	8 71	\$ \$	7	\$ \$, 5	ъ \$	7 5	э \$	7 1
150300 Income from surplus money investments) D	14	φ	14	\$ \$	25	Φ.	73	\$ \$	130	\$ \$	130	Φ.	7.1	Ф	28	ф	5	Ф	5	\$ \$	ı
160400 Sale of fixed assets	Φ	-	Φ	-	\$ \$	- 1	\$ \$	- 1	\$ \$	- 1	э \$	1	Ф \$	-	Ф \$	-	Ð.	-	Φ	-	Ф \$	-
161000 Escheat of unclaimed checks and warrants 161400 Miscellaneous revenues	D.	-	φ Q	-	φ \$	_ '	φ Ψ	12	\$	_ '	\$	_ 1	ψ 2	_ 1	\$	_	\$	_	Ф \$	_	φ \$	_
164300 Penalty Assessments	ψ Ψ	_	¢.	_	\$	3	\$	- 12	\$	- 5	\$	7	\$	17	\$	11	\$	11	\$	11	\$	11
Totals, Revenues	· <u>\$</u>	1,236	\$	1,310	\$.1,381	\$	1,470	\$	1,418	\$	1,157	\$	962	\$	939	\$	935	\$	935	\$	931
Transfers from Other Funds Transfers to Other Funds T00001 GF loan per 1475-011-3017 BA of 2003	\$	-	\$.	- (640)	\$ \$	<u>-</u> .	\$	-	\$	- "	\$	-	\$	- -	\$ \$	-	\$	-	\$	-	\$	-
T00002 GF loan per BA of 2009			Ψ	(0-10)	Ψ		Ψ		Ψ		Ψ		Ψ		\$	(2,000)	Ψ		۳		*	
T00001 GF loan repayment per Ch 697/00	\$	(4 <u>59)</u>	\$	(241)																		
Totals, Revenues and Transfers	\$	777	\$	429	\$	1,381	\$	1,470	\$	1,418	\$	1,157	\$	962	\$	(1,061)	\$	935	\$	935	\$	931
Totals, Resources	\$	1,147	\$	1,159	\$	2,001	\$	2,805	\$	3,630	\$	3,992	\$	4,097	\$	2,089	\$	2,016	\$	1,531	\$	1,014
EXPENDITURES Disbursements: 8860 FSCU (State Operations)									\$	-	\$	1	\$	1								
1110 Program Expenditures (State Operations)	\$	424	\$	542	\$	664	\$	622	\$	797	\$	857	\$	946	\$	1,008	\$	1,420	\$	1,448	\$	1,477
OE&E Savings (Approved by Agency)																						
	\$	424	\$	542	\$	664	\$	622	\$	797	\$	858	\$	947	\$	1,008	\$	1,420	\$	1,448	\$	1,477
FUND BALANCE																		-:				
Reserve for economic uncertainties	\$	723	\$	617	\$	1,337	\$	2,183	\$	2,833	\$	3,134	\$	3,150	\$	1,081	\$	596	\$	83	\$	(463)
Months in Reserve		16.0		11.2		25.8		32.9		39.6		39.7		37.5		9.1		4.9		0.7		-3.7

NOTES

A. ASSUMES WORKLOAD AND REVENUE PROJECTIONS ARE REALIZED FOR 2009-10 AND ON-GOING.

B. ASSUMES INTEREST RATE AT 2%.

C. ASSUMES APPROPRIATION GROWTH OF 2% PER YEAR.

DEPARTMENT OF INSUMER AFFAIRS

CA BD OF OCCUPATIONAL THERAPY

BUDGET REPORT AS OF 1/31/2011

RUN DATE 2/10/2011 PAGE 1

FM 07

	DESCRIPTION	BUDGET	CURR. MONTH	YR-TO-DATE	ENCUMBRANCE	YTD + ENCUMBRANCE	BALANCE	PCNT REMAIN
PERSONAL SERV	VICES	3	1					
SALARIES AN	D WAGES							
003 00	CIVIL SERVICE-PERM	450,649	15,689	150,874	0	150,874	299,775	
033 04	TEMP HELP (907)	36,323	18,977	60,136	0	60,136	(23,813)	
063 00	STATUTORY-EXEMPT	74,188	5,868	39,254	. 0	39,254	34,934	
063 01	BD/COMMSN (901,920)	20,000	0	800	0	800	19,200	
TOTAL SALAF	RIES AND WAGES	581,160	40,533	251,064	0	251,064	330,096	56.80%
STAFF BENEFI	TS							
103 00	OASDI .	42,863	2,347	14,617	0	14,617	28,246	
104 00	DENTAL INSURANCE	206	294	2,016	0	2,016	(1,810)	
105 00	HEALTH/WELFARE INS	110,403	3,582	23,084	0	23,084	87,319	
106 01	RETIREMENT	95,445	6,384	43,101	0	43,101	52,344	
125 0Ö	WORKERS' COMPENSATIO	14,947	0	0	0	. 0	14,947	
125 15	SCIF ALLOCATION COST	0	155	1,057.	0	1,057	(1,057)	
133 00	UNEMPLOYMENT INSURAN	0	0	3,355	. 0	3,355	(3,355)	
134 00	OTHER-STAFF BENEFITS	0	2,740	13,993	. 0	13,993	(13,993)	
135 00	LIFE INSURANCE	0	17	80	0	80	(80)	
136 00	VISION CARE	44	60	. 498	0	498	(454)	
137 00	MEDICARE TAXATION	281	572	3,566	. 0	3,566	(3,285)	
TOTAL STAFF	BENEFITS	264,189	16,152	105,368	0	105,368	158,821	60.12%
SALARY SAVIN	IGS .				•			
141 00	SALARY SAVINGS	(64,328)	0	0 ~	0	0	(64,328)	
TOTAL SALAR	Y SAVINGS	(64,328)	. 0	0	0	0	(64,328)	100.00%
OTAL PERSONA	AL SERVICES	781,021	56,686	356,433	0	356,433	424,588	54.36%
PERATING EXPE	ENSES & EQUIPMENT					,	-	
FINGERPRINTS								
213 04	FINGERPRINT REPORTS	22,000	1,326	6,120	0	6,120	15,880	
TOTAL FINGER	RPRINTS	22,000	1,326	6,120	0	6,120	15,880	72.18%
GENERAL EXPE	ENSE							
004.00	GENERAL EXPENSE	24,343	0	0	0	0	24,343	
201 00	MICO OFFICE OURDUES	0	0	. 1,708	0	1,708	(1,708)	
206 00	MISC OFFICE SUPPLIES	Ū	•					
	FREIGHT & DRAYAGE	. 0	0	507	0	507	(507)	

DEPARTMENT OF CONSUMER AFFAIRS

CA BD OF OCCUPATIONAL THERAPY

BUDGET REPORT AS OF 1/31/2011

RUN DATE 2/10/2011 PAGE 2

FM 07

CA BD OF OCCUPATIONAL THERAPY

	DESCRIPTION	BUDGET	CURR. MONTH	YR-TO-DATE	ENCUMBRANCE	YTD + ENCUMBRANCE	BALANCE	PCNT REMAIN
239 00	NOC-SERV/RENT-GEN EX	0	0	136	0	136	(136)	
TOTAL GENERAL	LEXPENSE	24,343	1,736	4,163	0	4,163	20,180	82.90%
PRINTING								
241 00	PRINTING	33,187	. 0	0	0	0	33,187	
242.03	ALLOCATED COPY COSTS	0	0	2,499	0	2,499	(2,499)	
244 00	OFFICE COPIER EXP	0	282	706	2,708	3,414	(3,414)	
TOTAL PRINTING	3	33,187	282	3,205	2,708	5,913	27,274	82.189
COMMUNICATION	IS							
251 00	COMMUNICATIONS	16,140	0	0	0	0	16,140	•
252 00.	CELL PHONES,PDA,PAGE	Ō	252	843	0	843	(843)	
257 01	TELEPHONE EXCHANGE	Ò	1,189	1,832	0	1,832	(1,832)	
TOTAL COMMUN	ICATIONS	16,140	1,441	2,675	0	2,675	13,465	83.439
POSTAGE								
261 00	POSTAGE	28,908	0	0	0	0	28,908	
262 00	STAMPS, STAMP ENVEL	0	0	1,25	0	125	(125)	
263 05	ALLOCATED POSTAGE-DC	0	700	4,058	. 0	4,058	(4,058)	
263 06	ALLOCATED POSTAGE-ED	0	0	2,373	0	2,373	(2,373)	
TOTAL POSTAGE		28,908	700	6,556	0	6,556	22,352	77.32%
TRAVEL: IN-STATI	E ·							
291 00	TRAVEL: IN-STATE	21,581	0	0	0	0	21,581	
292 00	PER DIEM-I/S	0	0	686	0	686	(686)	
294 00	COMMERCIAL AIR-I/S	0	255	4,146	0	4,146	(4,146)	
296 00	PRIVATE CAR-I/S	0	15	112	0	112	. (112)	
297 00	RENTAL CAR-I/S	0	110	656	0	656	(656)	
TOTAL TRAVEL: I	IN-STATE	21,581	380	5,599	0	5,599	15,982	74.06%
TRAINING		·						
331 00	TRAINING	14,159	0	0	0	0	14,159	
TOTAL TRAINING	5.	14,159	0	0	0	0	14,159	100.00%
FACILITIES OPERA	ATIONS							
341 00	FACILITIES OPERATION	49,942	0	0	0	0	49,942	
343 00	RENT-BLDG/GRND(NON S	0	4,384	30,776	22,100	52,876	(52,876)	
347 00	FACILITY PLNG-DGS	0	79	590	0	590	(590)	
TOTAI FACILITIES	S OPERATIONS	49,942	4,463	31,367	22,100	53,467	(3,525)	-7.06%
			b					•

DEPARTMENT OF INSUMER AFFAIRS

BUDGET REPORT AS OF 1/31/2011

FM 07

RUN DATE 2/10/2011 PAGE 3

CA BD OF OCCUPATIONAL THERAPY

CA BD OF OCCUPATIONAL THERAPY

	DESCRIPTION	BUDGET	CURR. MONTH	YR-TO-DATE	ENCUMBRANCE	YTD + ENCUMBRANCE	BALANCE	PCNT REMAIN
DEPARTMEN	TAL SERVICES		,	* 3				
424 03	OIS PRO RATA	73,955	11,629	41,348	. 0	41,348	32,607	
·427 00	INDIRECT DISTRB COST	88,192	22,005	51,445	0	51,445	36,747	
427 01	INTERAGENCY SERVS	105	. 0	. 0	0	. 0	105	
427 30	DOI - PRO RATA	3,067	607	1,789	0	1,789	1,278	
427 34	PUBLIC AFFAIRS PRO R	6,260	939	3,652	0	3,652	2,608	ħ
427 35	CCED PRO RATA	3,820	800	2,228	0	2,228	1,592	
TOTAL DEPA	ARTMENTAL SERVICES	175,399	35,980	100,462	0	100,462	74,937	42.72%
CONSOLIDAT	ED DATA CENTERS		•	•				
428 00	CONSOLIDATED DATA CE	0	0	335	665	1,000	(1,000)	
TOTAL CON	SOLIDATED DATA CENTERS	0	0	335	665	1,000	(1,000)	0.00%
DATA PROCE	SSING				•			
432 00	MAINTENANCE-IT	6,125	0	0	0	0	6,125	
TOTAL DATA	PROCESSING	6,125	0	0	0	0	6,125	100.00%
CENTRAL AD	MINISTRATIVE SERVICES		· .					
438 00	PRO RATA	43,389	0	21,695	0	21,695	21,695	
TOTAL CENT	RAL ADMINISTRATIVE SERVICES	43,389	0	21,695	0	21,695	21,695	50.00%
EXAMINATION	NS .							
404 03	C/P SVS - EXT SUB MA	0	440	- 480	.0	480	(480)	
TOTAL EXAM	INATIONS	. 0	440	480	Ó	480	(480)	0.00%
MAJOR EQUIP	PMENT							
472 00	ADDITIONAL EQUIPMENT	28,000	0	0	0	0	28,000	
TOTAL MAJO	PR EQUIPMENT	28,000	0	0	0	0	28,000	100.00%
ENFORCEMEN	NT							
396 00	ATTORNEY GENL-INTERD	133,243	7,550	53,835	. 0	53,835	79,408	
397 00	OFC ADMIN HEARNG-INT	1,000	90	2,875	0	2,875	(1,875)	
414 31	EVIDENCE/WITNESS FEE	0	0	1,200	0	1,200	(1,200)	
418 97	COURT REPORTER SERVS	0	. 0	356	0	356	(356)	
427 31	DOI - INVESTIGATION	30,813	(19,257)	17,974	0.	17,974	12,839	
TOTAL ENFO	RCEMENT	165,056	(11,617)	76,240	0	76,240	88,816	53.81%
MINOR EQUIP	MENT					•		
226 00	MINOR EQUIPMENT	11,250	. 0	0	0	0	11,250	
226 70	MIN EQPMT-CELL PHONE	. 0	n,	0	89	89	(89)	
21	MIN EQPMT-CELL PHONE	0		0 .	163	163	(163)	
			-			•		

DEPARTMENT OF CONSUMER AFFAIRS

CA BD OF OCCUPATIONAL THERAPY

BUDGET REPORT AS OF 1/31/2011

RUN DATE 2/10/2011 PAGE 4

FM 07

CA BD OF OCCUPATIONAL THERAPY

	DESCRIPTION	BUDGET	CURR. MONTH	YR-TO-DATE	ENCUMBRANCE	YTD + ENCUMBRANCE	BALANCE	PCNT REMAIN	_
_	TOTAL MINOR EQUIPMENT	11,250	0	0	253	253	10,997	97.75%	_
	TOTAL OPERATING EXPENSES & EQUIPMEN	639,479	35,131	258,896	25,725	284,621	354,858	55.49%	
_	CA BD OF OCCUPATIONAL THERAPY	1,420,500	91,816	615,329	25,725	641,054	779,446	54.87%	
		1,420,500	91,816	615,329	25,725	641,054	779,446	54.87%	

j

Department of Consumer Affairs

Board of Occupational

Therapy

Performance Measures

Q2 Report (October - December 2010)

To ensure stakeholders can review the Board's progress toward meeting its enforcement goals and targets, we have developed a transparent system of performance measurement. These measures will be posted publicly on a quarterly basis.


In future reports, the Department will request additional measures, such as consumer satisfaction. These additional measures are being collected internally at this time and will be released once sufficient data is available.

Volume

Number of complaints and convictions received.

Q2 Total: 114

Complaints: 94 Convictions: 20 Q2 Monthly Average: 38

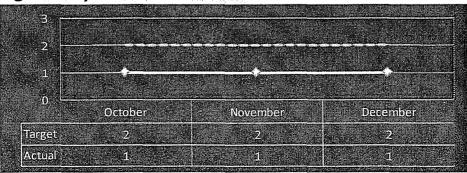


Intake

Average cycle time from complaint receipt, to the date the complaint was assigned to an investigator.

Target: 2 Days

Q2 Average: 1 Day

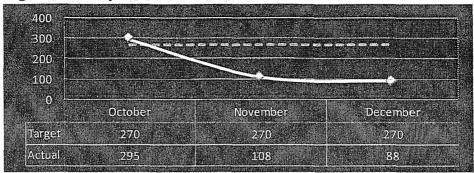


Intake & Investigation

Average cycle time from complaint receipt to closure of the investigation process. Does <u>not</u> include cases sent to the Attorney General or other forms of formal discipline.

Target: 270 Days

Q2 Average: 179 Days

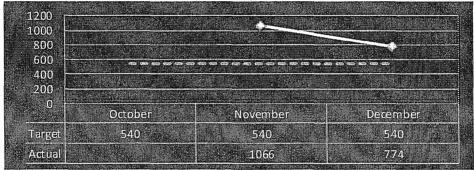


Formal Discipline

Average number of days to complete the entire enforcement process for cases resulting in formal discipline. (Includes intake and investigation by the Board, and prosecution by the AG)

Target: 540 Days

Q2 Average: 993 Days




Probation Intake

Average number of days from monitor assignment, to the date the monitor makes first contact with the probationer.

Target: 10 Days

Q2 Average: 1 Day



Probation Violation Response

Average number of days from the date a violation of probation is reported, to the date the assigned monitor initiates appropriate action.

Target: 10 Days

Q2 Average: 1 Day

